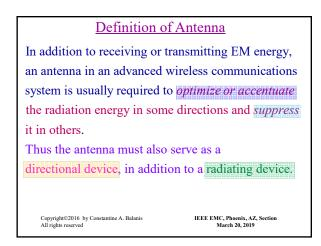


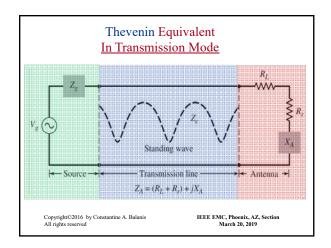
Definition of Antenna
According to the IEEE Standard Definitions
of Terms for Antennas:
"A means for radiating or receiving radio waves."
According to the Webster's Dictionary:
"A means for radiating or receiving radio waves."
In other words, the antenna is the <i>transitional</i>
structure / transducer between free-space and
a guiding device.

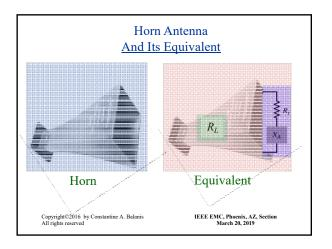
Copyright©2016 by Constantine A. Balanis All rights reserved

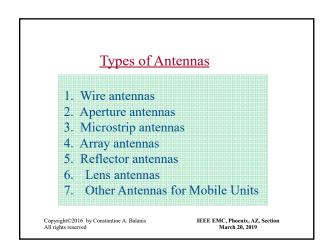
IEEE EMC, Phoenix, AZ, Section March 20, 2019


Definition of Antenna The guiding device or transmission line may take the form of a coaxial line or a hollow pipe (waveguide), and it is used to transport EM energy from the transmitting source to the antenna, or from the antenna to the receiver. In the former case, we have a *transmitting* antenna and in the latter a *receiving* antenna. ^{Copyright2016 by Constantine A-Blains}

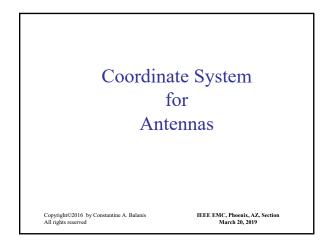


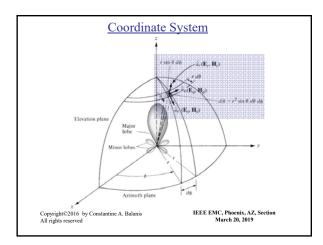


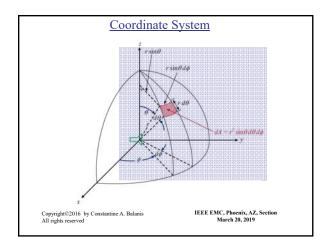


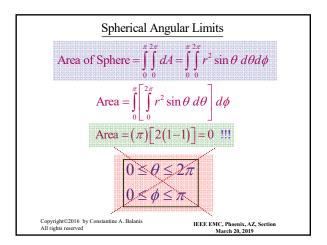


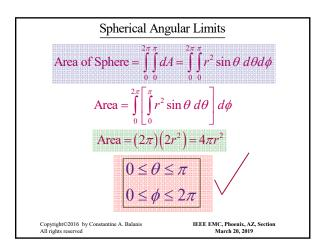





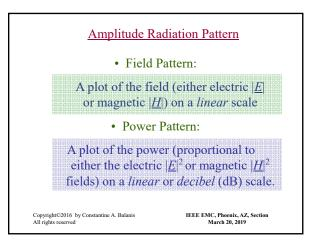


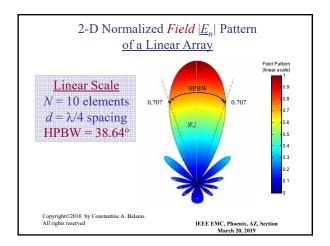


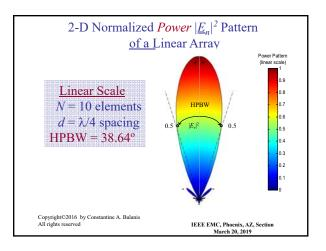


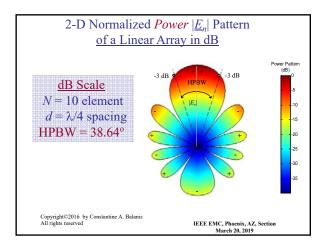


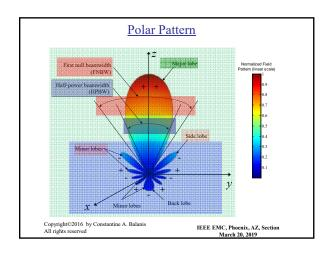


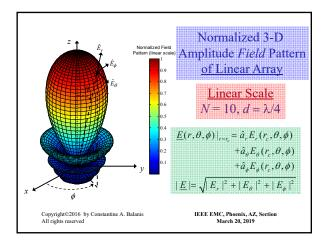


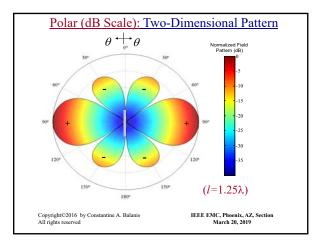







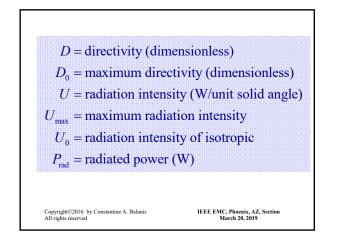


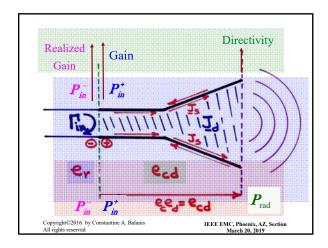


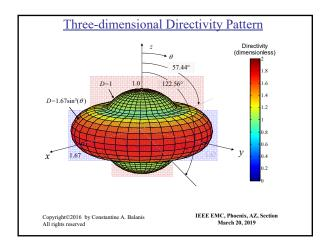


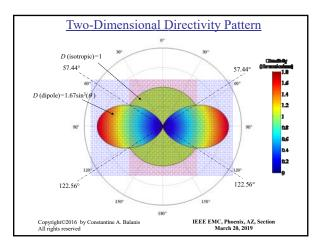


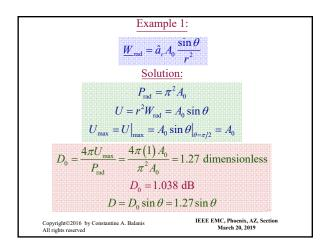
$$D = \frac{U(\theta, \phi)}{U_0} = \frac{4\pi U(\theta, \phi)}{P_{rad}}$$
$$D_{max} = D_0 = \frac{U_{max}}{U_0} = \frac{4\pi U_{max}}{P_{rad}}$$
$$D(dB) = 10\log_{10}[D(dimensionless)]$$
$$D_0(dB) = 10\log_{10}[D_0(dimensionless)]$$




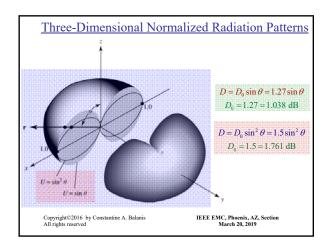


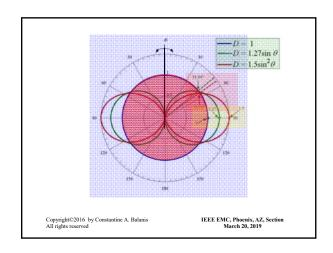


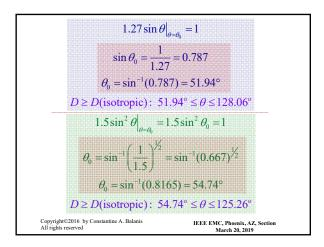





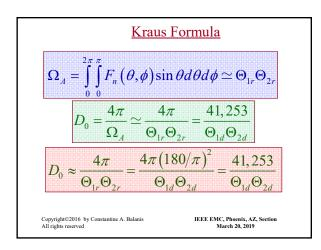


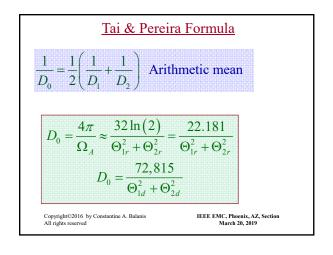


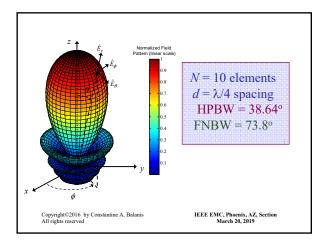








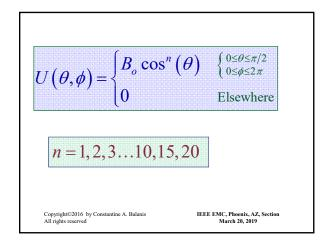


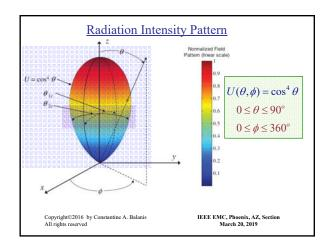










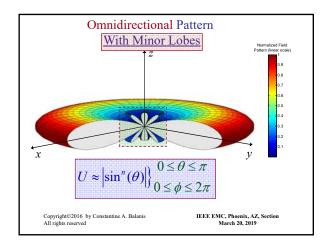


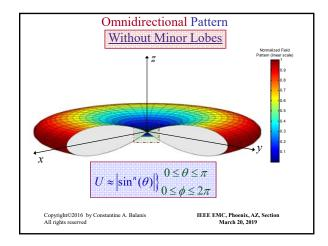



n	Exact Equation (2-22)	Kraus Equation (2-26)	Kraus % Error	Tai and Pereira Equation (2-30a)	Tai and Pereira % Error
1	4	2.86	-28.50	2.53	-36.75
2	6	5.09	-15.27	4.49	-25.17
3	8	7.35	-8.12	6.48	- 19.00
4	10	9.61	- 3.90	8.48	- 15.20
5	12	11.87 <i>n</i> ≈	5.5 -1.08	10.47	-12.75
6	14	14.13	+ 0.93	12.46	-11.00
7	16	16.39	+2.48	14.47	-9.56
8 9	18	18.66	+ 3.68	16.47	- 8.50
9	20	20.93	+ 4.64	18.47	-7.65
10	22	23.19	+ 5.41	20.47	- 6.96
11.28	24.56	26.08	+6.24	23.02	-6.24
15	32	34.52	+ 7.88	30.46	-4.81
20	42	45.89	+9.26	40.46	- 3.67



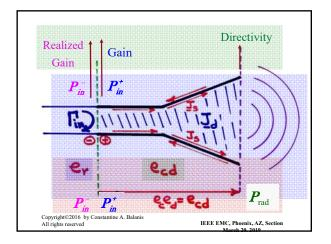


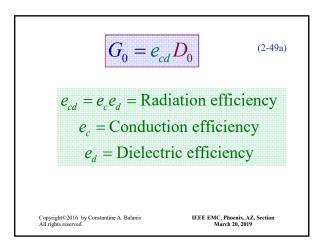





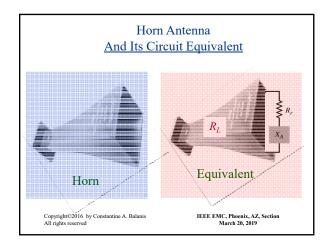








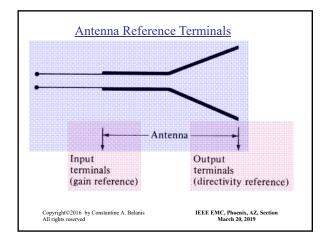




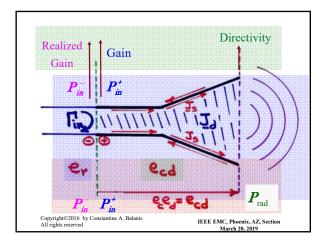


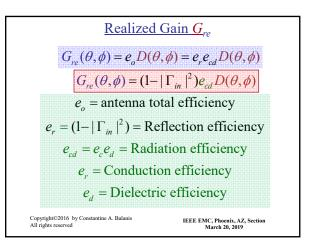












Today antenna technology is Science Not Art Very bright future and many challenges ahead. We just need exercise creativity, imagination and science for its advancement.

IEEE EMC, Phoenix, AZ, Section

Copyright©2016 by Constantine A. Balanis All rights reserved